



Aesthetic diary as a reflection tool in socially engaged arts

-> Working process















The European Commission's support for the production of this publication does not constitute an endorsement of the contents, which reflect the views only of the authors, and the Commission cannot be held responsible for any use which may be made of the information contained therein.

Aesthetic diary procedure/process description — 4 phases

1: Introductory workshop

What is an aesthetic diary?

- -> artistic project
- -> arriving at an initiating question

2: Artistic process – group work and process

-> collecting material and experiences


3: Work process: diary

- -> finding a form
- -> working on the diary and reflecting on the question.

4: Final workshop presenting the diary and collective reflection/ exchange











Phase 1: Introductory workshop / 1.5-3 hours

Goals:

- Participants understand the meaning of aesthetic experience
- Participants are introduced to working with an aesthetic diary
- Participants formulate a guiding question


Procedure:

- What is aesthetic experience? (stances, definitions) cf. materials
- What is an aesthetic diary? (examples/possibilities, ideas) cf. materials
- Starting point: artistic project (group process), participants present a rough sketch of their project in the workshop
- The design of the diary follows a specific question. Participants formulate their questions during the workshop.



Phase 2: Artistic process with the group: collecting materials, notes, impressions...

Phase 3: Individual design process (diary): finding a form and processing the question




Phase 4: Final workshop / approx. 1.5 hours

Goals:

 Exchange and group reflection on the insights in working with the aesthetic diary

Procedure

- Presenting the diaries (structure, elements, materials, design process) – cf. guiding questions)
- Discussion of different aspects cf. guiding questions



Final workshop:

Questions on FORM

- What form has the diary taken on?
- Which kinds of material were used and why?
- Which forms of expression were used? (fonts and characters, systems of writing, symbols, colours etc.)



Final workshop

INSIGHTS:

Reflection on moments of the artistic process based on specific examples:

- What was the guiding question for designing the diary?
- What are the insights?
- Are there specific aspects of special interest?